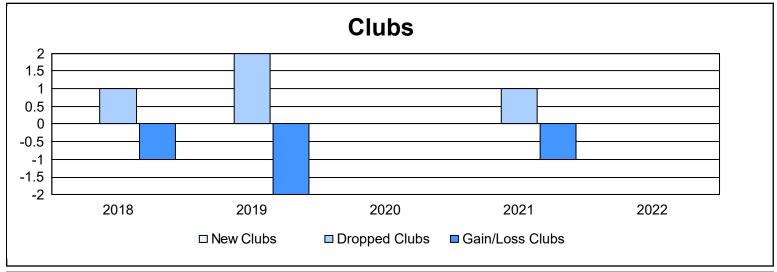
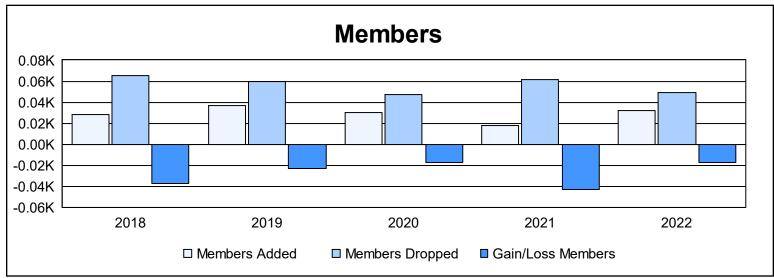
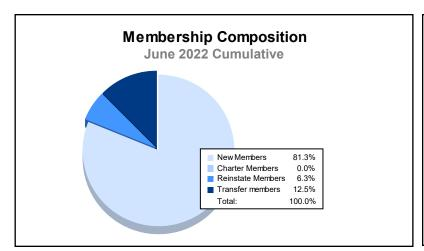
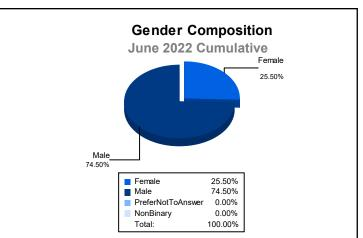
District 28 U As of June 2022 Cumulative

Year	New Clubs	Dropped Clubs	Gain/ Loss Clubs	New Members	Charter Members	Reinstate Members	Transfer Members	Total Member Added	Total Members Dropped	Gain/ Loss Members
2017-2018	0	1	-1	24	0	3	1	28	65	-37
2018-2019	0	2	-2	33	1	2	1	37	60	-23
2019-2020	0	0	0	28	0	2	0	30	47	-17
2020-2021	0	1	-1	15	0	2	1	18	61	-43
2021-2022	0	0	0	26	0	2	4	32	49	-17
Average	0	1	-1	25	0	2	1	29	56	-27









MBR0065 Page 2 of 2 5/5/2023 1:37:36PM